

Iconic woodheaters for a contemporary world

Immerse yourself in the dynamic range of Eureka woodheaters. Proudly crafted over four generations in country Victoria.

Freestanding Woodheaters

Discovery Series	6
Radiant Series	9
Selection Series	12

Insert Woodheaters

Discovery Series	14
Selection Series	16

Double Sided Range

Double Sided Range

Zero Clearance Installation	22
Elevated Insert Installations	22



20











All of our heaters are built to last. That's why we guarantee all of our fireboxes to last 10 years.





SEE EUREKA WOOD HEATERS IN YOUR HOME. SCAN THE QR CODE ON YOUR DEVICE





Look for this icon throughout the brochure to view our woodheaters in your room.



Freestanding Discovery Series

With clever design features and Eureka's pre-heated primary air technology, the freestanding Discovery Series is certain to impress. Loading firewood has never been easier, with the flat-window models encompassing a tall ergonomic pedestal. Should you simply wish to be absorbed by the flickering flames, the elegant bay window models will provide a stunning view.



Nugget

The Eureka Nugget is known all around Australia for its functionality and hardworking nature. This tough as nails radiant style unit has an exceptionally deep firebox, allowing you to fit logs that similar sized units would be envious of. The Nugget also incorporates a radiant cook top for your pots and pans, as well as a raised shelf for simmering. The Eureka Nugget truly is a tireless contributor to any Aussie home.

- Boil & simmer on top or back shelf
- (†) Firebrick lined
- Extra deep firebox for easy loading
- 10 Year firebox warranty
- + Tall pedestal for easy loading

Capacity	Log Width	Flue Size
180m²	485mm	150mm
Efficiency	Emissions	Output
69%†	1.1g/kg	16kW‡









- ① 3-Speed fan
- + Firebrick lined
- ① 8mm steel baffle plate
- ① Dual pre-heated primary air
- ① Cool-touch casing
- ① 10 Year firebox warranty

Onyx 300





\Rightarrow		
Capacity 350m ²	Log Width 630mm	Flue Size 175mm
Efficiency 66%†	Emissions 0.9g/kg	Output 20kW‡



- ① 3-Speed fan
- Firebrick lined
- ① 8mm steel baffle plate
- ① Tall pedestal for easy loading
- ① 10 Year firebox warranty

Opal 180

\otimes		
Capacity 180m²	Log Width 490mm	Flue Size 150mm
Efficiency 69%†	Emissions 0.9g/kg	Output 14kW‡

Miner 260

Capacity	Log Width	Flue Size
260m²	545mm	150mm
Efficiency	Emissions	Output
72%†	1.4g/kg	21kW‡

Garnet 320

\bigotimes		
Capacity	Log Width	Flue Size
320m²	620mm	175mm
Efficiency	Emissions	Output
65%†	1.3g/kg	24kW‡

Freestanding Woodheaters



Freestanding Radiant Series

Sure to become a design icon — the sleek and modern Eureka Radiant series provides all the benefits of radiant style wood heating. Perfect for homes with poor insulation or high ceilings, radiant heaters emit heat directly through the outer surface of the firebox, rapidly warming your space.







Jade 160

\bowtie		
Capacity	Log Width	Flue Size
160m²	480mm	150mm
Efficiency	Emissions	Output
70%†	1.3g/kg	9kW‡

Amber 240

Capacity 240m²	Log Width 535mm	Flue Size 150mm
Efficiency 68%†	Emissions 0.9g/kg	Output 12kW‡

Firebrick lined

Dual baffle system featuring 8mm primary baffle

(+) "Boost Air" inlet for easier ignition

Heavy duty cast iron door

10 Year firebox warranty

Jasper 320

\otimes		
Capacity 320m²	Log Width 570mm	Flue Size 150mm
Efficiency 66%†	Emissions 1.0g/kg	Output 14kW‡





Freestanding Selection Series

Why compromise between classic and modern style! The Selection Series range is perfect for those looking to invest in a striking centre piece for their home, guaranteeing dependable heat for many winters to come.









- ① Sleek & modern design
- ① 3-Speed fan with thermostatic switch
- + Cast iron lined
- + 8mm steel baffle plate
- 10 Year firebox warranty
- ① Dual pre-heated primary air
- Dual-action handle latch

Pearl Freestanding 260

Capacity 260m ²	Log Width 540mm	Flue Size 150mm
Efficiency 80%†	Emissions 0.9g/kg	Output 16kW‡

Ruby Freestanding 330

Capacity	Log Width	Flue Size
330m²	595mm	150mm
Efficiency	Emissions	Output
76%†	1.3g/kg	17kW‡



- ⊕ 1200mm bench option
- ① 3-Speed fan with thermostatic switch
- ① Cast iron lined
- ① 8mm steel baffle plate
- 10 Year firebox warranty
- ① Dual pre-heated primary air
- Dual-action handle latch

Pearl Modular 260

Ruby Modular 330

Capacity 260m²	Log Width 540mm	Flue Size 150mm
Efficiency 80%†	Emissions 0.9g/kg	Output 16kW‡

Capacity	Log Width	Flue Size
330m ²	595mm	150mm
Efficiency	Emissions	Output
76%†	1.3g/kg	17kW‡

Insert

Discovery Series

Turn a draughty open fireplace into a highly efficient heat source! Designed with functionality, efficiency and durability in mind, the Discovery series inbuilt range will keep you warm through the coldest, darkest winters.



- ① 3-Speed fan
- + Firebrick lined
- ① 8mm steel baffle plate
- 10 Year firebox warranty
- ① Zero clearance compatible

Opal 160

Capacity 160m²	Log Width 490mm	Flue Size 150mm
Efficiency 72%†	Emissions 0.9g/kg	Output 14kW‡

Stockade 240

\bigotimes		
Capacity	Log Width	Flue Size
240m²	545mm	150mm
Efficiency	Emissions	Output
67%†	1.5g/kg	17kW‡

Garnet 280

\otimes		
Capacity	Log Width	Flue Size
280m²	620mm	175mm
Efficiency	Emissions	Output
65%†	1.4g/kg	21kW‡





Insert

Selection Series

The apex of Australian wood heating! This visually striking series offers the very best of Eureka design, functionality and endeavour. Their narrow fascia's allow the heater to sit neatly within your wall or fireplace. Take comfort as the warmth is generously distributed throughout your home.







- ① Sleek & modern design
- 3-Speed fan with thermostatic switch
- ① Cast iron lined
- ① 8mm steel baffle plate
- 10 Year firebox warranty
- ① Dual pre-heated primary air
- ① Dual-action handle latch
- ① Zero Clearance Option features "flush-fit fascia (3mm)"

Pearl 240

\square	(<u>=</u> -34)	
Capacity 240m²	Log Width 540mm	Flue Size 150mm
Efficiency 74%†	Emissions 1.0g/kg	Output 12kW‡

 \cap

Ruby 300

\otimes		
Capacity	Log Width	Flue Size
300m²	595mm	150mm
Efficiency	Emissions	Output
68%†	1.4g/kg	15kW‡









Double Sided Range

These heaters truly provide a heart for any home. Whether you're looking for a powerful heating source, a luxurious centrepiece, or the flamed vitality of a wood burning heater — this range gives incredible flexibility and warmth in multiple rooms (capable of heating up to 420m²).

For further double sided range installation options, such as dual room functionality, speak to your local dealer, or download the Double Sided Reference guide at www.eurekaheating.com.au



Jewel 420 (Freestanding)

- 2x 3-speed fans with thermostatic switch
- ① Cast iron lined
- ① 8mm steel baffle plate
- 10 Year firebox warranty
- Dual-action handle latch
- ① Dual pre-heated primary air
- + Through-wall options available

Capacity 420m²	Log Width 530mm	Flue Size 175mm
Efficiency 62%†	Emissions 1.2g/kg	Output 25+kW‡



Jewel 420 (Modular)

- 2x 3-speed fans with thermostatic switch
- ① Cast iron lined
- ① 8mm steel baffle plate
- 10 Year firebox warranty
- Dual-action handle latch
- Dual pre-heated primary air
- ① 1200mm bench option

Capacity 420m²	Log Width 530mm	Flue Size 175mm
Efficiency 62%†	Emissions 1.2g/kg	Output 25+kW‡



Jewel 400 (Insert)

- 2x 3-speed fans with thermostatic switch
- ① Cast iron lined
- + 8mm steel baffle plate
- (±) 10 Year firebox warranty
- Dual-action handle latch
- ① Dual pre-heated primary air
- Masonry installation only

Capacity 400m ²	Log Width 530mm	Flue Size 175mm
Efficiency 62%†	Emissions 1.2g/kg	Output 25+kW‡

From our family to yours...

After WWII and seeking new opportunities, Frank Gason, his wife Jean and their young family moved from Geelong to Ararat, Victoria and started AF Gason Pty Ltd. For over three quarters of a century since, continuous generations of the Gason family have been living and working in this Rural City, with their presence remaining strongly felt in the community to this day. Of course, as the Company grew and became one of the largest regional employers in the area, the Gason name has become recognised not only locally but also nationally and internationally.

With core values of honesty, respect and openness, the family have endeavoured to ensure that the wellbeing of their staff, their families and the community in which they live and work is paramount. Whenever practically possible, the importance of achieving a positive work/life balance is considered in the daily operations of the Company – in fact one of the business's operational rules is to value family life within the community! From supporting local churches, schools, sport clubs and community groups through finance, advice, leadership, and participation, the Gason family have certainly settled and, are committed to this great part of country Victoria.

A family and business that have always strived to ensure the sustainability of employment through good times and bad whilst demonstrating integrity, ethical conduct, honesty and fairness in all their business dealings, the Gason family desire to provide employees with challenges, opportunities, and personal satisfaction whilst recognising their value and contribution.

From the humble beginnings of the motor trimming business in January 1946, many members of the Gason clan have worked permanently or on a part-time basis in the business. At the time of publication, 5 members of the family, spanning 4 generations, fulfil prominent roles with the manufacturer:

Les Gason Chairman of the Board of Directors

Greg Gason Agricultural Division Manager Director


Wayne Gason Managing Director

Morgan Gason Heater Division Manager

Riley Gason Industrial Services Engineer

Highly capable in their own specific fields, with over 150 years of experience shared between them, the Gason family members are proud of the business's heritage and are committed to continue conceptualising, designing, manufacturing and assembling high quality wood heaters tailored for the Australian market – timeless products that are designed for living and made for generations.










Zero Clearance Installation

Don't have a brick chimney, but love the sleek look of a Eureka Insert? All of the Eureka Inserts (exc. double sided range) are Zero Clearance Install compatible using the relevant Eureka Zero Clearance Cabinet. This allows for a broader range of ways to incorporate a Eureka Insert heater into your living space.

Step 1



Step 2



Step 3



Minimum Zero Clearance Framing Dimensions

Model	Н	W	D
Opal, Stockade	810	916	565
Garnet	868	1035	570
Pearl	1000	915	635
Ruby	1000	1055	610

Specifications detail minimum framework opening (inclusive of clearance from Zero Box to combustible framework)

A Zero Clearance Cabinet allows for safe installation into timber framework with minimal clearances to the unit. Once your framework is built, it is as simple as cladding the front face with a cement sheet or equivalent, and your Eureka Insert heater is safely installed as a focal point to your room.

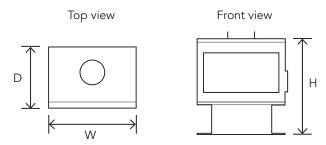
Minimum framing dimensions are an indicative guide only. **DO NOT** begin any construction prior to consulting the full Zero Clearance Installation guide for the relevant unit. Full Installation instructions available at www.eurekaheating.com.au

Elevated Insert Installations

Raising your Eureka Insert installation above floor level? You may be able to reduce your minimum hearth depth to 300mm. Refer to the following table as a guide on how high your unit must be raised to achieve the reduced hearth depth.



	REF	OPAL		STOCKADE		GAR	RNET	PE	ARL	RUBY		
Hearth width	x	890mm (min.)		950mm (min.)		1035m	m (min.)	945mr	n (min.)	1000mm (min.)		
Hearth raised	Y	0mm	155mm (min.)	0mm	132mm (min.)	0mm	197mm (min.)	0mm	175mm (min.)	0mm	140mm (min.)	

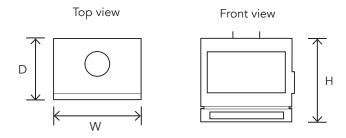


Freestanding Specifications

ALL HEATERS ARE METALLIC BLACK AS STANDARD

Dimensions & clearances	Flue type			Back of Woodheater Clearance to to Flue Centre Combustibles									
Freestanding models	Solid / perforated	w	н	D	mm	Rear	Side	Corner	w	D	Т	mm in front of unit	
Jade	Perforated	585	680	434	173	225*	725	425 / 350**	780	930	18	500	
Jade	Half Shield	585	680	434	173	225	725	450 / 350**	780	930	18	500	
Amber	Perforated	640	730	502	176	250*	750	500 / 350**	820	1060	24	550	
Amber	Half Shield	640	730	502	176	300	825	475 / 300**	820	1060	24	550	
Jasper	Perforated	675	770	557	196	200*	825	550 / 425**	820	1140	30	600	
Jasper	Half Shield	675	770	557	196	350	900	575 / 475**	820	1140	30	600	
Opal	Perforated	650	800	508	180	125*	325	150*	890	960	12	400	
Miner	Perforated	710	937	570	180	150*	400	175*	950	1050	18	400	
Garnet	Perforated	782	1008	570	180	150*	450	200*	1020	1100	20	450	
Onyx	Perforated	775	795	595	165	100	330	50	1170	1020	4	300	
Solitaire	Perforated	850	825	620	180	100*	425	100*	960	1075	6	450	
Nugget	Perforated	610	710	650	175	50	550	170	770	910	9	300	
Pearl	Solid/Perforated	690	765	548	205	155/50*	325	50/75*	945	1000/895	9	300	
Ruby	Solid/Perforated	748	828	548	205	50*	325	50*	1000	895	9	300	
Jewel	Solid/Perforated	695	765	745	N/A	N/A	330	N/A	940	1590	6	460	

^{*} Standard flue shield kit must be installed to achieve minimum rear wall clearance (included in woodheaters, excluding Jade, Amber and Jasper)
** Requires additional side wing heat shields to achieve minimum corner clearance (purchased separately)

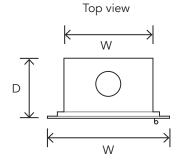


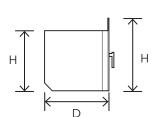
Modular Specifications

ALL HEATERS ARE METALLIC BLACK AS STANDARD

Dimensions & Flue typ		Overall dimensions width/height/depth			Back of Woodheater to Flue Centre		arance to		Minimum hearth size width/depth/thickness				
Modular models	Solid / perforated	w	н	D	mm	Rear	Side	Corner	w	D	Т	mm in front of unit	
Pearl	Sol. / Perf.	690	635	548	205	155/50*	325	50/75*	945	1005/900	140	330	
Ruby	Sol. / Perf.	748	676	548	205	50*	325	50*	1000	895	140	330	
Jewel	Sol. / Perf.	695	653	745	N/A	N/A	475	N/A	940	1890	32	570	
Pearl w/ Bench	Sol. / Perf.	690	635	548	205	155/50*	325	50/75*	945	1005/900	9	330	
Ruby w/ Bench	Sol. / Perf.	748	676	548	205	50*	325	50*	1000	895	9	330	
Jewel w/ Bench	Sol. / Perf.	695	653	745	N/A	N/A	475	N/A	940	1375	6	330	
Pearl/Ruby Bench	_	1200	280	550	_	-	_	_	-	-	_	_	
Jewel Bench	_	1200	280	775	_	_	_	_	-	-	_	_	

^{*} Standard flue shield kit must be installed to achieve rear wall clearance (included in woodheater)





Side view

Insert Specifications

ALL HEATERS ARE METALLIC BLACK AS STANDARD

Dimensions & clearances			ensions t/depth		lear casir Iimensioi	_		ince to combi m base of ap	Mas	Back of fascia to flue centre				
Insert Models	w	н	Fascia Depth	w	н	D	Side	To Mantle Shelf	To Breast Plate	W	D	Т	mm in front of ZCB***	mm
Opal	882	750	42	570	595	365	50	1100	1040	890	530*	12	570*	232
Stockade	922	758	42	631	635	430	50	1390	1340	950	510*	12	550*	296
Garnet	994	828	42	700	706	430	50	1545	1545	1035	610*	18	650*	295
Pearl Masonry	855	640	16	751	595	484	55	1500**	1410	945	550*	18	550*	326
Pearl ZC	850	674	3	Refer to ZC Install Guide			55	1500**	1410	945	N/A	18	550*	N/A
Ruby Masonry	935	705	16	808	651	484	35	1500**	1410	1000	520*	18	520*	326
Ruby ZC	930	736	3	Refer to ZC Install Guide			35	1500**	1410	1000	N/A	18	520*	N/A
Jewel	875	692	16	751	644	708	205	1127	1127	940	1890*	32	570*	354

^{*} Minimum hearth depth in front of unit can be reduced by raising the appliance above combustible materials (Consult your local dealer and/or page 22 of this brochure)

Notes: ‡ All KW Outputs quoted are Peak Power. † All Efficiencies quoted are Peak Efficiency %. All dimensions are in mm. Dimensions and clearances shown are for reference only. Refer to the Owner's Manual for exact specifications prior to installation.

All information in this brochure was correct at the time of printing, June 2022, however Eureka Woodheating reserves the right to change specifications without notice. Colours shown are as close as printing method allow. Installation should be carried out by a qualified installer.

All fireplace inserts must be installed into a masonry chimney or Eureka Zero Clearance Cabinet, and be fully flued.



Your local Eureka dealer









^{**} Mantle deflector required to achieve mantle clearance (included with woodheater)

^{***} Hearth must also be installed beneath ZCC - refer to install guide for exact specifications